
Disappearing Half Square Triangle (HST)


These instructions make 2 blocks, 8 inches finished.

1 – 10-inch square White Fabric


1 – 10-inch square Pastel Fabric – think spring

- Draw a diagonal line on the wrong side of the white square. Place the white square and the pastel square rights side together. Sew a ¼ inch away on both sides of the drawn line. Cut apart on the drawn line. Press to the pastel and trim to 9 ½ inches square. You now have two HST.
- With one HST at a time, measure and cut 2 inches in from all 4 sides.





• Swtich the White rectangles with the Pastel rectangles. Sew the block together. The block is now 8 ½ inches square.





Designed by Abigail Dolinger, August 2015